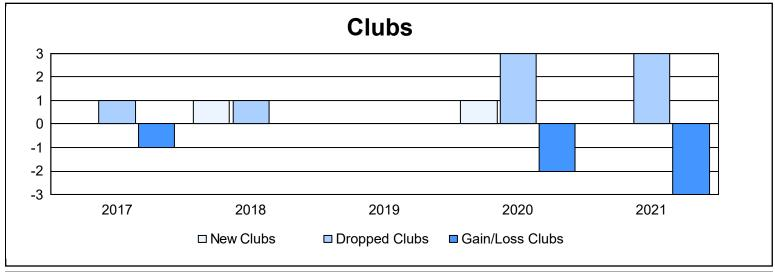
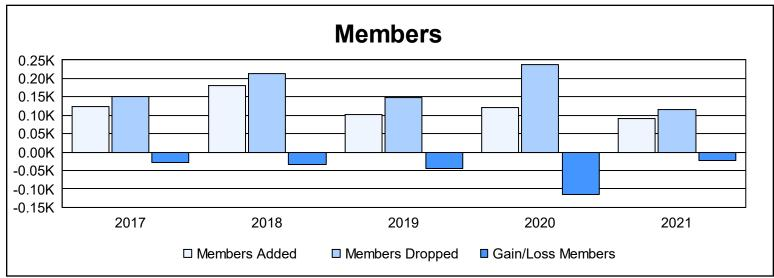
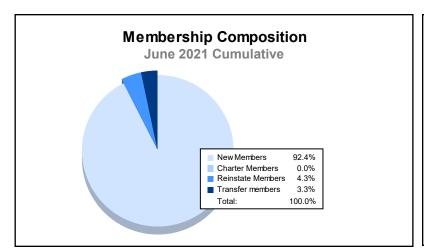
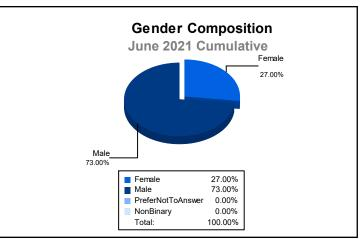
District 30 M As of June 2021 Cumulative

Year	New Clubs	Dropped Clubs	Gain/ Loss Clubs	New Members	Charter Members	Reinstate Members	Transfer Members	Total Member Added	Total Members Dropped	Gain/ Loss Members
2016-2017	0	1	-1	113	0	4	7	124	152	-28
2017-2018	1	1	0	134	24	5	18	181	214	-33
2018-2019	0	0	0	89	2	4	7	102	147	-45
2019-2020	1	3	-2	89	24	2	7	122	237	-115
2020-2021	0	3	-3	85	0	4	3	92	116	-24
Average	0	2	-1	102	10	4	8	124	173	-49









MBR0065 Page 2 of 2 8/17/2021 9:41:42AM